Instructions

- Ensure that your name and student code are written in the spaces provided at the top of each answer sheet.
- You have 5 hours to work on the problems.
- Use only the pen and the calculator provided.
- All results must be written in the appropriate boxes. Anything written elsewhere will not be graded. Use the reverse of the sheets if you need scratch paper.
- Write any relevant calculations in the appropriate boxes when necessary. If you
 provide no working and only the correct result for a complicated calculation, you will
 receive no marks.
- Numerical answers are meaningless without the appropriate units. You will be heavily
 penalized if units are not given where required. You should also take care to report
 answers to an appropriate number of significant figures.
- You must stop work immediately when the STOP command is given. A delay in doing this may lead to your disqualification from the exam.
- When you have finished the examination, you must put your papers into the envelope provided, and seal the envelope by yourself.
- Do not leave your seat until permitted by the supervisors.
- This examination has 22 pages. The answer booklet comprises 17 pages.
- The official English version of this examination is available on request only for clarification.

Theoretical Problems 1/33



Constants and Formulae

Avogadro constant:	$N_{\rm A} = 6.022 \times 10^{23} {\rm mol}^{-1}$	Ideal gas equation:	pV = nRT	
Gas constant:	$R = 8.314 \text{ J K}^{-1} \text{ mol}^{-1}$	Gibbs energy:	G = H – TS	
Faraday constant:	F = 96485 C mol ⁻¹	$\Delta_{\rm r}G^{\circ} = -RT\log_{\rm e}K =$	-nFE _{cell}	
Planck constant:	$h = 6.626 \times 10^{-34} \mathrm{J s}$	Nernst equation:	$E = E^{\circ} + \frac{RT}{zF} \log_{e} \frac{c_{ox}}{c_{red}}$	
Speed of light:	$c = 2.998 \times 10^8 \text{ m s}^{-1}$	Energy of a photon:	$E = \frac{hc}{\lambda} = hv$	
Zero of the Celsius scale:	273.15 K	Lambert-Beer law:	$A = \log_{10} \frac{I_0}{I} = \varepsilon c l$	

In equilibrium constant calculations all concentrations are referenced to a standard concentration of 1 mol L^{-1} . Consider all gases ideal throughout the exam.

Theoretical Problems 2/33



Periodic table with relative atomic masses

1																	18
1 H 1.01	2											13	14	15	16	17	2 He 4.00
3 Li 6.94	4 Be 9.01											5 B 10.81	6 C 12.01	7 N 14.01	8 O 16.00	9 F 19.00	10 Ne 20.18
11 Na 22.99	12 Mg 24.30	3	4	5	6	7	8	9	10	11	12	13 Al 26.98	14 Si 28.09	15 P 30.97	16 S 32.06	17 Cl 35.45	18 Ar 39.95
19 K 39.10	20 Ca 40.08	21 Sc 44.96	22 Ti 47.87	23 V 50.94	24 Cr 52.00	25 Mn 54.94	26 Fe 55.85	27 Co 58.93	28 Ni 58.69	29 Cu 63.55	30 Zn 65.38	31 Ga 69.72	32 Ge 72.64	33 As 74.92	34 Se 78.96	35 Br 79.90	36 Kr 83.80
37 Rb 85.47	38 Sr 87.62	39 Y 88.91	40 Zr 91.22	41 Nb 92.91	42 Mo 95.96	Tc	44 Ru 101.07	45 Rh 102.91	46 Pd 106.42	47 Ag 107.87	48 Cd 112.41	49 In 114.82	50 Sn 118.71	51 Sb 121.76	52 Te 127.60	53 126.90	54 Xe 131.29
55 Cs 132.91	56 Ba 137.33	57- 71	72 Hf 178.49	73 Ta 180.95	74 W 183.84	75 Re 186.21	76 Os 190.23	77 r 192.22	78 Pt 195.08	79 Au 196.97	80 Hg 200.59	81 TI 204.38	82 Pb 207.2	83 Bi 208.98	84 Po -	85 At -	86 Rn -
87 Fr -	88 Ra -	89- 103	104 Rf -	105 Db -	106 Sg	107 Bh -	108 Hs	109 Mt -	110 Ds	111 Rg							

57	58	59	60	61	62	63	64	65	66	67	68	69	70	71
La	Ce	Pr	Nd	Pm	Sm	Eu	Gd	Tb	Dy	Но	Er	Tm	Yb	Lu
138.91	140.12	140.91	144.24	-	150.36	151.96	157.25	158.93	162.50	164.93	167.26	168.93	173.05	174.97
89	90	91	92	93	94	95	96	97	98	99	100	101	102	103
Ac	Th	Pa	U	Np	Pu	Am	Cm	Bk	Cf	Es	Fm	Md	No	Lr
-	232.04	231.04	238.03	-	-	-	-	-	-	-	-	-	-	-

Theoretical Problems 3/33

8% of the total

1a	1b	1c	1d	1e	1f	1g	1h	1i	Task 1
2	4	2	1	1	1	3	2	1	17

In 1894, Lord Rayleigh reported that the mass of chemically prepared nitrogen was different from that of nitrogen extracted from the atmosphere, as shown in Tables 1 and 2. Later, this difference was attributed to the presence of argon in *atmospheric nitrogen*. The masses of gases were measured by using a glass vessel with a known volume under atmospheric pressure $(1.013 \times 10^5 \text{ Pa})$.

Table 1. Mass of Chemical Nitrogen in the Vessel

From nitric oxide	2.3001 g
From nitrous oxide	2.2990 g
From ammonium nitrite purified at a red heat	2.2987 g
From urea	2.2985 g
From ammonium nitrite purified in the cold	2.2987 g
Mean	2.2990 g

Table 2. Mass of Atmospheric Nitrogen in the Vessel

O ₂ was removed by hot copper (1892)	2.3103 g
O ₂ was removed by hot iron (1893)	2.3100 g
O ₂ was removed by ferrous hydrate (1894)	2.3102 g
Mean	2.3102 g

a) Calculate the volume V [m 3] of the vessel used by Rayleigh from the mean mass of chemical nitrogen, which must have been pure nitrogen. Assume that the measurements were carried out at a temperature of 15.0 °C.

The amount
$$n$$
 of the pure nitrogen (*chemical nitrogen*), $M = 28.02 \text{ g mol}^{-1}$, is $n = \frac{m}{M} = \frac{2.2990}{28.02} = 8.205 \times 10^{-2} \text{ mol.}$ [or equivalent] (1 pt)

Then, from the ideal gas law, $V = \frac{nRT}{p}$

$$= \frac{8.205 \cdot 10^{-2} \times 8.314 \times 288.15}{1.013 \cdot 10^{5}} = \underline{1.940 \times 10^{-3} \text{ m}^{3}}.$$
 (1 pt)

V = m³

Theoretical Problems 4/33

b) Estimate the mole fraction *x* of argon in Rayleigh's *atmospheric nitrogen*, by assuming that argon and nitrogen were the only constituents. Use the mean masses of the *atmospheric* and *chemical nitrogen* for the calculation.

The equation for the ratio of the mass of *atmospheric* nitrogen to the mass of *chemical* nitrogen is
$$\frac{28.02(1-x)+39.95x}{28.02} = \frac{2.3102}{2.2990}. \qquad [or equivalent] \quad (1 \text{ pt})$$
Transformation gives
$$x = \frac{(2.3102-2.2990)/2.2990}{39.95-28.02} \times 28.02 \qquad [or equivalent] \quad (2 \text{ pt})$$

$$= \underline{1.14 \times 10^{-2}} \quad (or 1.14\%) \qquad (1 \text{ pt})$$

Ramsay and Clève discovered helium in cleveite (a mineral consisting of uranium oxide and oxides of lead, thorium, and rare earths; an impure variety of uraninite) independently and virtually simultaneously in 1895. The gas extracted from the rock showed a unique spectroscopic line at around 588 nm (indicated by D_3 in Figure 1), which was first observed in the spectrum of solar prominence during a total eclipse in 1868, near the well-known D_1 and D_2 lines of sodium.




Figure 1. Spectral lines around 588 nm

c) Calculate the energy E [J] of a photon with the wavelength of the D_3 line of helium shown in Figure 1.

According to Figure 1, the wavelength of the D₃ line is approximately 587.7 nm (no punishment if 587.8 or 588 is used).

The corresponding photon energy is
$$E = \frac{hc}{\lambda}$$

$$= \frac{6.626 \cdot 10^{-34} \times 2.998 \cdot 10^8}{587.7 \cdot 10^{-9}}$$

$$= \underline{3.380 \times 10^{-19}} \text{ J}. \qquad (1 \text{ pt})$$

$$E = \qquad \qquad J$$

Theoretical Problems 5/33

Figure 2 shows an energy diagram of the atomic orbitals of helium. The arrows indicate the "allowed" transitions according to the spectroscopic principle.

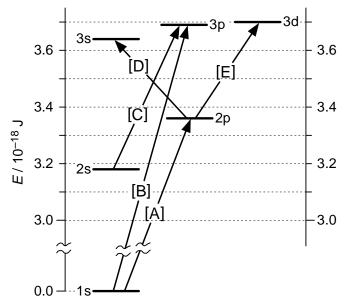


Figure 2. Energy diagram of atomic orbitals of helium when an electron resides in the 1s orbital.

d)	Identify the transition relevant to the D ₃ line of helium among the transitions [A] to [E]
	indicated in Figure 2. Mark one of the following:

[A]	□ [B]	□ [D]	□ [E]

[E] The energy,
$$3.382 \times 10^{-19}$$
 J, matches with the energy of the transition [E] between the 2p and 3d orbitals. (1 pt)

cf.) Energy difference $[10^{-19} \text{ J}] = [A]:33.6$, [B]:36.9, [C]:5.1, [D]:2.8, [E]:3.4

e) Which equation explains the occurance of helium in cleveite among [A] to [D] below? Mark one.

$$\square$$
 [A] ²³⁸U \rightarrow ²³⁴Th + α

$$\square$$
 [B] UHe₂ \rightarrow U + 2He

$$\square [C] ^{240}U \rightarrow ^{240}Np + \beta^{-}$$

$$\square$$
 [D] ²³⁵U + n \rightarrow ⁹⁵Y + ¹³⁹I + 2n

[A] Considering that the α particle is the nucleus of helium, α -decay [A] is the relevant source of helium in such rocks. No compound of He such as UHe₂ in [B] is known to be stable at ambient temperature. [C] is a radio active decay of ²⁴⁰U in the thorium series. [D] is a nuclear fission reaction of ²³⁵U occurring in nuclear reactors. The correct answer is [A]. (1 pt)

Theoretical Problems 6/33

Argon is also found in minerals such as malacon.

f) Which equation explains the occurance of argon in rocks among [A] to [D] below? Mark one.

$$\square$$
 [A] ArF₂ \rightarrow Ar + F₂

$$\square$$
 [B] ArXe \rightarrow Ar + Xe

$$\square$$
 [C] $^{40}\text{K} \rightarrow ^{40}\text{Ar} + \epsilon/\beta^+$ (electron capture / positron emission)

$$\square$$
 [D] ¹²⁶I \rightarrow ¹²⁶Ar + β ⁻

[C] is a well-known radioactive decay reaction occurring with a half-life of the order of the age of the earth. No stable compound of Ar, such as ArF_2 or ArXe, can be expected. Products of [D] should be $^{126}Xe + \beta^-$. The correct answer is [C]. (1 pt)

One of the strongest evidences for the monoatomicity of argon and helium is the ratio of the heat capacity under constant pressure to that at constant volume, $\gamma = C_p/C_V$, which is exactly 5/3 (1.67 ± 0.01) for a monoatomic gas. The ratio was derived from the measurement of speed of sound V_s by using the following equation, where f and λ are the frequency and wavelength of the sound, and R, T, and M denote the molar gas constant, absolute temperature, and molar mass, respectively.

$$V_s = f\lambda = \sqrt{\frac{\gamma RT}{M}}$$

For an unknown gas sample, the wavelength of the sound was measured to be λ = 0.116 m at a frequency of f = 3520 Hz (Hz = s⁻¹) and temperature of 15.0 °C and under atmospheric pressure (1.013 × 10⁵ Pa). The density ρ of the gas for these conditions was measured to be 0.850 ± 0.005 kg m⁻³.

g) Calculate the molar mass M [kg mol⁻¹] of this gas.

The density ρ is given by $\rho = \frac{nM}{V}$. [or equivalent] (1 pt)

By combining with the ideal gas law gives:

$$M = \frac{\rho RT}{p} = \frac{0.850 \times 8.314 \times 288.15}{1.013 \cdot 10^5}$$
 [or equivalent] (1 pt)

$$= 2.01 \times 10^{-2} \text{ kg mol}^{-1}. (20.1 \text{ g mol}^{-1})$$
 (1 pt)

 $M = \text{kg mol}^{-1}$

Theoretical Problems 7/33

h) Calculate the heat capacity ratio γ for this gas sample.

From the equation for the sonic velocity, $f\lambda = \sqrt{\frac{\gamma RT}{M}}$, $\gamma = \frac{M}{RT} (f\lambda)^2 = \frac{2.01 \cdot 10^{-2}}{8.314 \times 288.15} (3520 \times 0.116)^2 \qquad \text{[or equivalent]} \qquad \text{(1 pt)}$ $= \underline{\textbf{1.40}} \qquad \qquad \text{(1 pt)}$ $(\text{or, using } \frac{M}{RT} = \frac{\rho}{p}, \ \gamma = \frac{\rho}{p} (f\lambda)^2 = \frac{0.850}{1.013 \cdot 10^5} (3520 \times 0.116)^2 = 1.40)$

 $\gamma =$

- i) Which is this gas among [A] to [D]? Mark one.
 - [A] HCI
 - □ [B] HF
 - □ [C] Ne
 - □ [D] Ar
 - [B] From $M=20.1~{\rm g~mol}^{-1}$, this gas must be HF or Ne. From $\gamma=1.4~(\neq 5/3\approx 1.67)$, this is NOT a monoatomic gas (*i.e.*, HCl or HF). Thus, this gas must be [B] HF.

Note: It is not possible to distinguish between HF (M = 20.01) and Ne (M = 20.18) from the molar mass only, which is 20.10±0.12 by taking into account the uncertainty of ρ (±0.005 / 0.850 = ±0.6%). However, the precision of γ = 1.40 is enough to exclude the possibility of monoatomic gas (γ = 5/3≈1.67).

6% of the total

2a	2b	2c	2d	2e	Task 2
4	4	4	3	5	20

Crystal structure of alkali metal halide

In crystals of ionic compounds, cations are generally arranged in the interstices of the closest packed lattice of anions. The structure of an ionic crystal such as sodium chloride becomes stable when the cations are in contact with the nearest anions.

a) In the crystal of sodium chloride, both Na⁺ and Cl⁻ ions form a face-centered cubic lattice. <u>Give</u> the numbers of Na⁺ and Cl⁻ ions in a unit cell and the coordination numbers of Na⁺ and Cl⁻ ions in sodium chloride crystal.

Number of ions	Na⁺:	4	CI ⁻ :	4	
Coordination number	Na ⁺ ·	6	CI.·	6	

[Total 4 pts]

[2 pt] Both number of Na⁺ and Cl⁻ ions are correct.

[1 pt] Each coordination number of Na⁺ and Cl⁻ ions is correct.

b) The ionic radii of Na⁺ and Cl⁻ ions in the crystal of sodium chloride are 0.102 nm and 0.181 nm, respectively. <u>Calculate</u> the density [kg m⁻³] of the sodium chloride crystal.

[Total 4 pts]

Length of lattice *I*: $I = 0.102 \times 2 + 0.181 \times 2 = 0.566 \text{ nm}$ **[2 pt]**

Density ρ :

$$\rho = \frac{(22.99 + 35.45) \times 4}{(0.566 \times 10^{-9})^3 \times 6.022 \times 10^{23}} = 2.14_{08} \times 10^6 \text{g m}^{-3} = 2.14 \times 10^3 \text{kg m}^{-3}$$

[1 pt for the equation of density, 1 pt for final answer.]

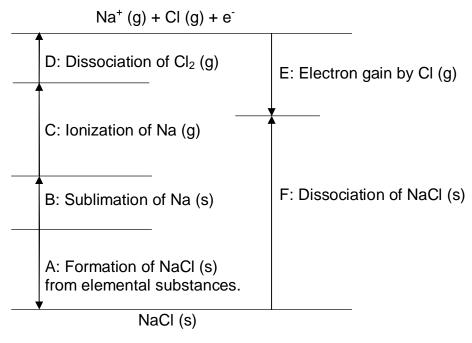
Density of NaCl crystal (kg m⁻³): 2.14×10^3 kg m⁻³

Theoretical Problems 9/33

Born-Haber cycle and lattice enthalpy

In ionic inorganic compounds such as sodium chloride, the heat of lattice formation from gaseous ions is very high, and the contribution of the change in entropy is small. Therefore, the lattice formation enthalpy is estimated from enthalpy data by using a Born-Haber cycle.

c) The figure below shows the Born-Haber cycle of NaCl. The labels "g" and "s" represent "gas" and "solid" states respectively. <u>Show</u> chemical equations in the A and F steps.



d) Calculate the enthalpy of the lattice formation of NaCl [kJ mol⁻¹] by using the following enthalpy data of the respective steps in the above Born-Haber cycle.

Formation of NaCl (s)	Sublimation of Na (s)	Ionization of Na (g)	Dissociation of Cl ₂	Electron gain by Cl (g)
–411 kJ mol ⁻¹	109 kJ mol ⁻¹	496 kJ mol ⁻¹	242 kJ mol ⁻¹	–349 kJ mol ⁻¹

[Total 3 pts]

Enthalpy conservation condition: -A + B + C + D/2 = F - E [1 pt] From the above equation, -(-411) + 109 + 496 + (242/2) = F + 349, thus, F=788 [1 pt]

The lattice formation enthalpy of NaCl is –F, thus, –788 kJ mol⁻¹ [1 pt] Lattice formation enthalpy of NaCl (kJ mol⁻¹): –788 kJ mol⁻¹

Theoretical Problems 10/33

Synthesis of sodium carbonate by the ammonia-soda process (Solvay process)

Sodium carbonate (anhydrous soda ash) is a raw material in the manufacture of glass, medicaments, alkaline detergents, etc.

e) The total chemical reaction in the ammonia-soda process is represented as follows:

This reaction between sodium chloride and calcium carbonate does not proceed directly. The process comprises the following five reactions involving ammonia:

CaCO₃
$$\stackrel{\triangle}{\to}$$
 [A]+[B]

NaCl+NH₃+[B]+H₂O \rightarrow [C]+[D]

2 [C] $\stackrel{\triangle}{\to}$ Na₂CO₃+H₂O+[B]

[A]+H₂O \rightarrow [E]

[E]+2[D] \rightarrow CaCl₂+2H₂O+2NH₃

where Δ represents applying heat treatment. <u>Insert</u> the chemical formulas of the appropriate compounds in the blank spaces [A]–[E] in the above reactions.

A: CaO

B: CO₂

C: NaHCO₃

D: NH₄CI

E: Ca(OH)₂

[Total 5 pts]

1 pt for one correct chemical formula.

Theoretical Problems 11/33

7% of the total

3a	3b	3с	3d	Task 3
2	3	1	3	9

The chemical oxygen demand (COD) refers to the amount of oxidizable substance, such as organic compounds, in a sample solution, and it is used as an indication of water quality in seas, lakes, and marshes. For example, the COD of service water is kept below 1 mg L^{-1} . The COD (mg L^{-1}) is represented by mass of O_2 (mg) which accepts the same amount of electrons which would be accepted by the strong oxidizing agent when 1 L of a sample solution is treated with it. An example of the operation is presented below.

Analytical Operation

A 1.00-L sample solution was acidified with a sufficient amount of sulfuric acid, and chloride ions were removed by the addition of silver nitrate solution. To the sample solution, 1.00×10^{-1} L of 5.00×10^{-3} mol L⁻¹ potassium permanganate solution was added, and the mixture was heated for 30 min. Further, 1.00×10^{-1} L of 1.25×10^{-2} mol L⁻¹ disodium oxalate (Na₂C₂O₄ or NaOOC-COONa) standard solution was added, and the mixture was stirred well. Oxalate ions that remained unreacted were titrated with 5.00×10^{-3} mol L⁻¹ potassium permanganate solution; 3.00×10^{-2} L of the solution was used for the titration.

a) Give the equation of the redox reaction of potassium permanganate and disodium oxalate.

```
 2KMnO_4 + 5Na_2C_2O_4 + 8H_2SO_4 \rightarrow 2MnSO_4 + 5Na_2SO_4 + K_2SO_4 + 10CO_2 + 8H_2O \\ or \\ 2KMnO_4 + 5H_2C_2O_4 + 3H_2SO_4 \rightarrow 2MnSO_4 + 10CO_2 + 8H_2O + K_2SO_4 \\ or \\ 2MnO_4^- + 5C_2O_4^{2-} + 16H^+ \rightarrow 2Mn^{2+} + 10CO_2 + 8H_2O \\ [Total 2 pts]
```

b) Calculate the amount of O_2 (mg) that will oxidize the same number of moles of oxidizable substance as 1.00 mL of 5.00×10^{-3} mol L⁻¹ potassium permanganate does.

The reactions of potassium permanganate and O_2 are as follows: $MnO_4^- + 8H^+ + 5e^- \rightarrow Mn^{2+} + 4H_2O$

Theoretical Problems 12/33



```
\begin{array}{c} O_2 + 4H^+ + 4e^- \rightarrow 2H_2O \\ \text{Hence, 1 mol of KMnO}_4 \text{ amounts to 1.25 mol of O}_2. \\ \underline{5 \times 5.00 \times 10^{-3} \text{ (mol L}^{-1}) \times 10^{-3} \text{ (L)}} = 4 \times \text{X/32 (mol)} \\ \text{where X is the amount of O}_2 \text{ (g)}. \end{array} \qquad \begin{array}{c} \text{[Underlined (or equivalent)} \\ \text{equation: 2 pt]} \\ \text{Thus, X} = 2.00 \times 10^{-4} \text{ g.} \qquad \rightarrow \quad \textbf{2.00} \times \textbf{10}^{-1} \text{ mg} \\ \text{[Total 3 pts]} \end{array}
```

- **c)** From the following choices, <u>select</u> the most appropriate reason for the removal of chloride ions:
 - [A] Some of the chloride ions react with potassium permanganate, resulting in an error in COD.
 - [B] Some of the chloride ions react with disodium oxalate, resulting in an error in COD.
 - [C] Some of the chloride ions react with organic compounds in the sample solution, resulting in an error in COD.
 - [D] A color is developed during titration, resulting in an error in COD.

[A] [Total 1 pt]

d) Calculate the COD (mg L⁻¹) of the sample solution described in the analytical operation above.

```
The amounts of electron used for reduction and oxidation are equal, then
   5 \times 5.00 \times 10^{-3} \text{ (mol L}^{-1}) \times (100+A)/10^{3} \text{ (L)} =
    2 \times 1.25 \times 10^{-2} (mol L<sup>-1</sup>) × 100/10<sup>3</sup> (L) + X
                                                                            [Underlined (or equivalent)
                                                                   (1)
                                                                                 equation: 2 pt]
   where A (mL) is the amount of potasium permanganate
   used for the final titration, and X (mol) is the amount of
 electron for the oxidizable substance.
Eq.(1) gives X = 2.50 \times 10^{-5} A.
At A = 30.0 mL, X = 7.50 \times 10^{-4} (mol).
Hence, COD = (32/4) (g mol<sup>-1</sup>) × 7.50 × 10^{-4} (mol) × 10^{3} (mg/g) × 1/1 (L<sup>-1</sup>)
          = 6.00 \text{ mg L}^{-1}.
                                                                                           [Total 3 pts]
      or
The amount of potasium permanganate consumed for the oxidizable substance, B (mL), is
  5 \times 5.00 \times 10^{-3} \times (100 + A - B)/10^{3} = 2 \times 1.25 \times 10^{-2} \times 100/10^{3}.
                                                                                          [2 pt]
At A = 30.0 mL, B equals to 30.0 mL.
From the solution to question b) above,
   COD = 2.00 \times 10^{-1} (mg/mL) \times 30.0 (mL) \times 1/1(L<sup>-1</sup>) = 6.00 mg L<sup>-1</sup>.
                                                                                           [1 pt]
                                                                                          [Total 3 pts]
```

Theoretical Problems 13/33

6% of the total

	4a	4b	4c	4d	Task 4
	2	3	2	1	8
ĺ					

The rechargeable lithium ion battery has been developed in Japan.

The standard electromotive force of the battery is 3.70 V. Assume that the half-reaction at the cathode is

$$CoO_2 + Li^+ + e^- \rightarrow LiCoO_2$$
,

and the half-reaction at the anode is

$$LiC_6 \rightarrow 6C + Li^+ + e^-$$
.

a) Write the total reaction equation of the battery and <u>calculate</u> the value of the standard Gibbs energy of the reaction [kJ mol⁻¹].

Total reaction equation:

$$\underline{\text{CoO}_2 + \text{LiC}_6 \rightarrow \text{LiCoO}_2 + 6C} \qquad (1 \text{ pt})$$

The standard Gibbs energy of the reaction:

$$\Delta G^0 = -nFE^0 = -1 \times 96485 \text{ C mol}^{-1} \times 3.70 \text{ V} = -357 \text{ kJ mol}^{-1}$$
 (1 pt)

b) The battery cell is constructed using LiCoO₂ and graphite (C) as the electrode materials. Calculate the mass of the anode in the completely charged state and that in completely discharged state if 10.00 g of LiCoO₂ and 10.00 g of graphite (C) are present initially.

In the completely charged state: 10.71 g (2 pt)

The amount of LiCoO₂ is 10.00/97.87 = 0.1022 mol.

The amount of C is 10.00/12.01 = 0.8326 mol, which is larger than 0.1022 mol \times 6 = 0.6132 mol.

Thus, the mass in the completely charged state of the anode is $10.00 + 0.1022 \times 6.94 = 10.709 \text{ g} = 10.71 \text{ g}$.

In the completely discharged state: 10.00 g (1 pt)

Theoretical Problems 14/33

c) Calculate the maximum energy generated per mass of the lithium ion battery cell [kJ kg⁻¹]. Assume that the correct ratio for complete reaction between the cathode and anode materials is used and the sum of the mass of electrodes is 50.0% of the total mass of the battery cell. In comparison, the energy density of lead-acid batteries used for vehicles is about 200 kJ kg⁻¹.

The mass of 1 mol LiCoO₂ is 97.87 g

The mass of 6 mol C is $12.01 \times 6 g = 72.06 g$

The total mass of the electrode is (97.87 + 72.06) g = 169.93 g

The mass of the cell is 169.93 / 0.500 g = 340 g

The maximum energy generated is 357 kJ.

Thus, the maximum energy per unit mass of the cell is 1050 kJ kg^{-1} (2 pts)

d) Because an aqueous solution cannot be used as an electrolyte, an organic solution is used in the lithium ion battery cell. <u>Give</u> the chemical formula of the gas generated if water is present in the electrolyte.

 $\underline{H_2}$ or $\underline{H_2}$ and $\underline{O_2}$ (1 pt)

Theoretical Problems 15/33

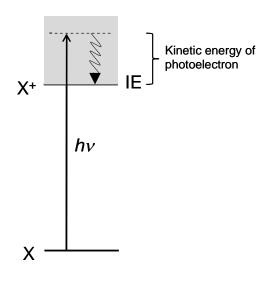
7% of the total

5a-1	5a-2	5b	5c	5d	5e	5f	Task 5
1	1	2	2	3	4	5	18

When an atom X absorbs radiation with a photon energy greater than the ionization energy of the atom, the atom is ionized to generate an ion X^+ and the electron (called a photoelectron) is ejected at the same time. In this event, the energy is conserved as shown in Figure 1, that is,

Photon energy (hv) = ionization energy (IE) of X + kinetic energy of photoelectron.

When a molecule, for example, H_2 , absorbs short-wavelength light, the photoelectron is ejected and an H_2^+ ion with a variety of vibrational states is produced. A photoelectron spectrum is a plot of the number of photoelectrons as a function of the kinetic energy of the photoelectrons. Figure 2 shows a typical photoelectron spectrum when H_2 in the lowest vibrational level is irradiated by monochromatic light of 21.2 eV. No photoelectrons are detected above 6.0 eV. eV is a unit of energy and 1.0 eV is equal to $1.6 \times 10^{-19} \, \text{J}$.



Photoelectron spectrum of H_2 hv = 21.2 eV $6.0 \qquad 5.0 \qquad 4.0 \qquad 3.0$ Kine tic energy of photoelectron (eV)

Figure 1. Schematic diagram of photoelectron spectroscopy.

Figure 2. Photoelectron spectrum of H_2 . The energy of the incident light is 21.2 eV.

a-1) Determine the energy difference ΔE_{A1} (eV) between H₂ (v = 0) and H₂⁺ ($v_{ion} = 0$) to the first decimal place. v and v_{ion} denote the vibrational quantum numbers of H₂ and

Theoretical Problems 16/33

H₂⁺, respectively.

a-2) Determine the energy difference ΔE_{A2} (eV) between H_2^+ ($v_{ion} = 0$) and H_2^+ ($v_{ion} = 3$) to the first decimal place.

The spectral peak at 5.8 eV in Fig. 2 corresponds to the electron with the highest kinetic energy, which is generated by the reaction $H_2(v=0) \rightarrow H_2^+(v_{ion}=0) + e$. Accordingly,

$$\Delta E_{A1} = 21.2 \text{ eV} - 5.8 \text{ eV} = 15.4 \text{ eV}$$

One can estimate from Fig. 2 that the energy difference ΔE_{A2} between H_2^+ ($v_{ion} = 0$) and H_2^+ ($v_{ion} = 3$) is approximately 0.8 eV.

$$\Delta E_{A1}$$
 (eV) = 15.4 eV 1 pt

$$\Delta E_{A2} (eV) = 0.8 eV$$
 1 pt

b) The electronic energy levels E_n^H of a hydrogen atom are given by the equation

$$E_n^H = -\frac{Ry}{n^2}$$
 $(n=1,2,3\cdots)$

Here n is a principal quantum number, and Ry is a constant with dimensions of energy. The energy from n = 1 to n = 2 of the hydrogen atom is 10.2 eV. <u>Calculate</u> the ionization energy E_B (eV) of the hydrogen atom to the first decimal place.

The ionization energy corresponds to $n = \infty$. Accordingly,

$$\Delta E_{n=2\leftarrow n=1} = \frac{3}{4}Ry$$

$$\Delta E_{n=\infty\leftarrow n=1} = Ry$$

Thus, the energy required for the ionization is 4/3 times larger than the transition energy of the Lyman α line.

$$E_{\rm B} = 10.2 \, \text{eV} \times \frac{4}{3} = 13.6 \, \text{eV}$$

$$E_{\rm B} \ ({\rm eV}) = 13.6 \ {\rm eV}$$
 2 pts

c) The energy threshold for the generation of two electronically excited hydrogen atoms H^* (n = 2) from H_2 (v = 0) has been derived to be 24.9 eV by an experiment. Determine the bond energy $E_{\mathbb{C}}$ (eV) of H_2 to the first decimal place.

24.9 eV = the binding energy of a hydrogen molecule + 10.2 eV + 10.2 eV. Thus, the binding energy of a hydrogen molecule = $E_{\rm C}$ = 4.5 eV.

$$E_{\rm C} \, ({\rm eV}) = 4.5 \, {\rm eV}$$
 2 pts

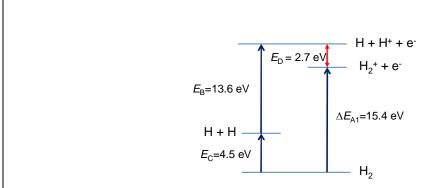
d) Considering an energy cycle, <u>determine</u> the bond energy E_D (eV) of H_2^+ to the first decimal place. If you don't have the values for E_B and E_C , then use 15.0 eV and 5.0 eV for E_B and E_C , respectively.

From Figure 3 below, $E_D = E_B + E_C - \Delta E_{A1} = 13.6 + 4.5 - 15.4 = 2.7 \text{ eV}.$ $E_D \text{ (eV)} = 2.7 \text{ eV}$ 3 pts

e) Calculate the threshold energy E_E (eV) of the following dissociative ionization reaction to the first decimal place:

$$H_2 \longrightarrow H^* (n=2) + H^+ + e^-$$
.

If you don't have the values for E_B and E_C , then use 15.0 eV and 5.0 eV for E_B and E_C , respectively.



From Figure 3 above, the threshold energy for the dissociative ionization reaction $H_2 \rightarrow H^*$ (n=2) + H^+ + e^{\Box} is $E_B + E_C + 10.2$ eV = 13.6 + 4.5 + 10.2 = 28.3 eV. E_E (eV) = 28.3 eV 4 pts

f) When H_2 absorbs monochromatic light of 21.2 eV, the following dissociation process occurs at the same time.

$$H_2 \xrightarrow{21.2 \text{ eV}} H(n=1) + H(n=1)$$

Two hydrogen atoms move in opposite directions with the same speed. <u>Calculate</u> the speed u (m s⁻¹) of the hydrogen atoms generated in the above reaction. H₂ is assumed to be at rest. If you don't have the value for $E_{\rm C}$, then use 5.0 eV for $E_{\rm C}$.

Theoretical Problems 18/33



The excess energy is 16.7 eV (= 21.2 eV - 4.5 eV). Because two hydrogen atoms are generated upon photodissociation, half of this excess energy is released as translational energy of the hydrogen atoms.

$$\frac{1}{2}mu^2 = 8.35 \text{ eV} = 1.34 \times 10^{-18} \text{ J}$$

$$m = \frac{1.008 \times 10^{-3} \text{ kg mol}^{-1}}{6.022 \times 10^{23} \text{ mol}^{-1}} = 1.67 \times 10^{-27} \text{kg}$$
Then,
$$u^2 = 1.6 \times 10^9 \text{ m}^2 \text{ s}^{-2} \qquad u \approx 4.0 \times 10^4 \text{ m s}^{-1}$$

$$u \text{ (m/s)} = 4.0 \times 10^4 \text{ m/s} \qquad 5 \text{ pts}$$

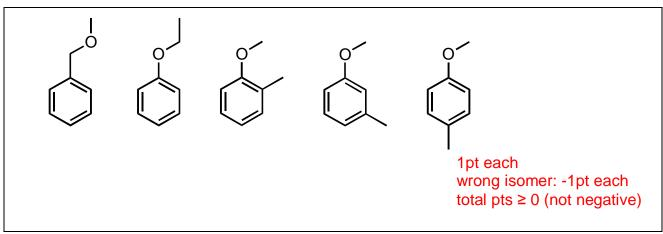
Theoretical Problems 19/33

6 % of the total

6a	6b	6c	6d	Task 6
5	4	6	11	26

Read the description of four kinds of isomeric organic compounds of **A**, **B**, **C**, and **D**. All have $C_8H_{10}O$ and contain a benzene ring. Answer the questions that follow. If there are stereoisomers, give all structural formulas. Note that any wrong isomers will be penalized.

- (1)At room temperature, a piece of sodium metal was added to **A**, **B**, and **C** in test tubes and the evolution of hydrogen gas was observed only in the case of **C**.
- When an iron(III) chloride aqueous solution was added to C and D, no coloration was observed in C, whereas D was colored.
- A was oxidized when (2)aqueous potassium permanganate was added to it and the mixture was heated; the acidification of the heated mixture and its isolation afforded benzoic acid.
- Let's imagine that (3)a hydrogen atom in the benzene ring is replaced by a chlorine atom, it is possible to obtain four kinds of monochlorinated structural isomers from B, while only two kinds of such isomers can be obtained from D.
- Hydrogenation of the benzene ring in C and D using a catalyst gave saturated alcohol(s). It was found that the saturated alcohol(s) obtained from C has no stereogenic carbons, but the one(s) from D has stereogenic carbon(s).
- a) Among all the isomeric organic compounds of C₈H₁₀O having a benzene ring, give the structural formulas of all the isomers that do NOT yield hydrogen gas in the underlined procedure (1), in which a piece of sodium is added to the neat samples in the case of the liquid samples and to the concentrated solution of the samples in an aprotic solvent in the case of the solid ones.



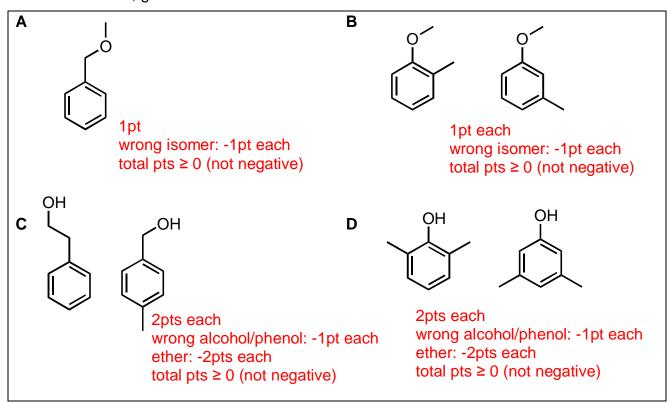
b) Among all the isomeric organic compounds of C₈H₁₀O having a benzene ring, give the structural formulas of all the isomers that yield benzoic acid in the underlined procedure (2).

Theoretical Problems 20/33



c) Among all the isomeric organic compounds of C₈H₁₀O having a benzene ring, give the structural formulas of all the isomers that could yield four different monochlorinated structural isomers when the underlined transformation in (3) is performed.

d) <u>Give</u> the structural formulas of **A**, **B**, **C**, and **D**. When several isomers can be considered, give the structural formulas of all of them.



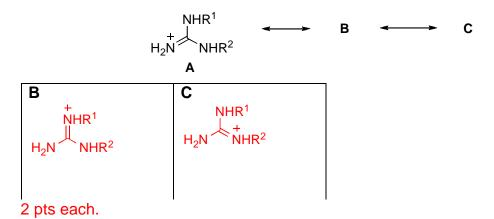
Theoretical Problems 21/33

7% of the total

7a	7b	7c	7d	Task 7
4	9	6	5	24

Certain varieties of puffer fish, *Fugu* in Japanese, are highly prized as foods in Japan. Since the viscera (especially ovaries and livers) of the fish contain a potent toxin (tetrodotoxin), food poisoning often results from its ingestion. Studies on tetrodotoxin (1) have been performed from the beginning in the 20th century; its chemical structure was elucidated in 1964.

a) The guanidine group in tetrodotoxin exhibits strong basicity. The guanidinium ion resulting from protonation on the guanidine group is stabilized by the existence of the following resonance. Draw two resonance structures **B** and **C**.



Many derivatization reactions were performed in structure studies of tetrodotoxin. Treatment of tetrodotoxin (1) with ethanolic potassium hydroxide upon heating afforded quinazoline derivative 2, which provided an insight into the nature of the fundamental skeleton of tetrodotoxin. The reaction mechanism can be described as follows. First, tetrodotoxin is hydrolyzed into carboxylate 3. Then the hydroxyl group highlighted with a frame is eliminated by the base to give intermediate D. A retroaldol reaction of D cleaves a carbon-carbon bond to provide intermediates E and F. Finally, dehydration and aromatization from E produce quinazoline derivative 2. Draw structures of the postulated intermediates D, E, and F.

Theoretical Problems 22/33



3 pts each. Other stereoisomers are acceptable. Each free form is acceptable. Tautomors concerning guanidine moiety are all acceptable. Enol form is acceptable. E: dehydrated products and zwitter ionic structure are acceptable.

c) Although biosynthesis of tetrodotoxin still remains to be clarified, it is proposed that tetrodotoxin may be biologically synthesized from L-arginine and isopentenyl diphosphate. Among the carbons included in tetrodotoxin, <u>circle all the carbons</u> that are expected to be of L-arginine origin.

Theoretical Problems 23/33

6 pts. 1 pt each for correct carbon. Deduct 1 pt for each carbon over 6. 0 pts for all carbons circled.

d) In the 1990s, an alternative biosynthetic pathway of tetrodotoxin was proposed. Condensation between 2-deoxy-3-oxo-D-pentose and guanidine provides intermediate **G** with cyclic guanidine moiety (molecular formula C₆H₁₁N₃O₃). Tetrodotoxin may be biologically synthesized from intermediate **G** and isopentenyl diphosphate. <u>Draw</u> a structure of the postulated intermediate **G** showing the stereochemistry.

5 pts (enantiomer at C4, 3 pts, C4 stereochemistry is unclear, 3 pts).

Each zwitter ionic structure (and protonated structure) like below is acceptable.

Tautomers concerning guanidine moiety are all acceptable.

Theoretical Problems 24/33

6% of the total

8a-1	8a-2	8a-3	8b-1	8b-2	Task 8
2	4	3	4	7	20

The esterification reaction between bi-functional molecules gives one of the typical linear chain polymers as shown in eq.(1) by polycondensation (often called "condensation polymerization"). The control of polymerization conditions and procedures determines the length of polymer strands, i.e., the average degree of polymerization, \boldsymbol{X} (note that $\boldsymbol{X} = 2\boldsymbol{n}$ in the present instance). Because \boldsymbol{X} (and also \boldsymbol{n}) is an averaged number, it is not always an integer but a value with decimal figures.

$$n \text{ HOOC-R}^1\text{-COOH} + n \text{ HO-R}^2\text{-OH} \rightarrow \text{HO-[COR}^1\text{CO-OR}^2\text{O]}_n\text{-H} + (2n-1)\text{H}_2\text{O}$$
 (1)

 ${\it X}$ can be estimated from the consumption of functional groups (here, -COOH and -OH). Let us define the degree of reaction, ${\it p}$, as ${\it p}=(N_0-N)$ / N_0 (\le 1), where N_0 and N denote the total numbers of functional groups before and after the polymerization, respectively. For each functional group of the dicarboxylic acid molecules (${\it A}$) and diol molecules (${\it B}$), we add the suffixes of " $_{\it A}$ " or " $_{\it B}$ " such as N_{A0} , N_{B0} , $N_{\it A}$ or $N_{\it B}$, respectively, i.e., $N_0=N_{A0}+N_{B0}$ and $N=N_{\it A}+N_{\it B}$. When the initial feed is unbalanced such as $N_{A0}\le N_{B0}$, ${\it X}$ is expressed by ${\it p}_{\it A}$ and ${\it r}$ as shown in eq.(2), where ${\it r}=N_{A0}$ / N_{B0} (\le 1). If ${\it r}=1$, ${\it p}_{\it A}$ is identical to ${\it p}$ and eq.(2) becomes the same to the Carothers equation.

$$X = (1 + r) / (1 + r - 2p_A r)$$
 (2)

- a) Some nylon-6,6 sample was prepared by polycondensation between an equimolar mixture of adipic acid (hexanedioic acid) and hexamethylenediamine (hexane-1,6diamine).
 - a-1) <u>Show</u> the chemical structure of this nylon-6,6 sample. [Caution: what are the end groups when polycondensation was started from the *equimolar* mixture?]

HO-[CO(CH₂)₄CO-NH(CH₂)₆NH]_n-H or equivalent structures are all OK. Total 2 pts. -0.5 pt for lacking "n," another -0.5 pt for lacking each of the end group(s).

Theoretical Problems 25/33

a-2) When this nylon-6,6 sample carries an average molecular weight, **M**, of 5507.25 (g mol⁻¹), give its **X** value to *the second decimal place*.

Calculation procedures must be shown by suitable equation(s) (otherwise, no score will be provided):

The unit molecular weight, M_u , is calculated to be, $M_u = (12.01 \times 12 + 1.01 \times 22 + 14.01 \times 2 + 16.00 \times 2) / 2 = 226.36 / 2 = 113.18$ $X = (5507.25 - 18.02) / M_u = (5507.25 - 18.02) / 113.18 = 48.50$, or $X = 2n = 2 \times [(5507.25 - 18.02) / 226.36] = 48.50$

X = 48.50

Black parts are prewritten in the answer boxes (same to all questions in Problem 8). Underlined (or equivalent) calculation procedures are required. Total 4 pts. -1 pt for calculation mistakes.

a-3) <u>Give</u> the p value necessary to prepare this nylon-6,6 sample of M = 5507.25 (g mol⁻¹) to the fifth decimal place. If you get no numerical answer in a-2), use 52.50 instead.

From eq.(3) at r = 1 (Carothers eq.), X = 48.50 = 1 / (1 - p), then $p = 0.97938_1 \approx 0.97938$

p = 0.97938 (0.98095 when X = 52.50.)

Total 3 pts. -1 pt for calculation mistakes.

- b) The low-molecular-weight polyester (oligoester) is prepared from the mixture of 36.54 (g) of adipic acid (hexanedioic acid) and an unknown amount [\boldsymbol{W} (g)] of butane-1,4-diol (Bdiol). Under the condition of $\boldsymbol{p}_A \rightarrow 1$, the oligoester with $\boldsymbol{X} = 11.00$ carrying Bdiol units in both chain ends is obtained.
 - b-1) Show the precise chemical structure of this oligoester of X = 11.00.

 $[HO(CH_2)_4O]_{1.000} - [CO(CH_2)_4CO-O(CH_2)_4O]_{5.000} - H \quad or \\ HO(CH_2)_4O - [CO(CH_2)_4CO-O(CH_2)_4O]_{5.000} - H \quad is accurate, however, \\ HO(CH_2)_4O - [CO(CH_2)_4CO-O(CH_2)_4O]_5 - H \quad is acceptable.$

Total 4 pts, -1 pt for lacking the number of unit repeating or writing "n" instead of "5.00 (or 5)". Another -1 pt for lacking HO- and/or -H end group(s). No point if lacking the leftmost HO(CH₂)₄O- group.

b-2) Calculate the unknown amount, W(g), to the first decimal place.

Theoretical Problems 26/33

Calculation procedures must be shown by suitable equation(s) (otherwise, no score will be provided):

Mw(adipic acid) = 146.16, Mw(Bdiol) = 90.14

Ans.1 Since $\mathbf{X} = 11.00$, the oligoester contains 5.00 units of adipate and 6.00 units of Bdiol. [cf) $5.00 + 6.00 = 11.00 = \mathbf{X}$] When $\mathbf{p}_A \rightarrow 1$, the initial molar feed ratio of the monomers is equal to the molar composition of the resulting oligoester. [adipic acid]₀ / [Bdiol]₀ = 5.00 / 6.00, $\mathbf{W} = 90.14 \times (6.00 / 5.00) \times (36.54 / 146.16) = 27.0_{42} \approx 27.0$ (g)

Ans.2 From eq.(2), when $p_A \rightarrow 1$, X = (1 + r) / (1 - r). Therefore, $11.00 = [1 + {(36.54 / 146.16) / (W / 90.14)}] / [1 - {(36.54 / 146.16) / (W / 90.14)}]$ = [(W / 90.14) + 0.2500] / [(W / 90.14) - 0.2500] $11.00 \times [(W / 90.14) - 0.2500] = [(W / 90.14) + 0.2500], 10.00 \times (W / 90.14) = 3.000$ $W = 3.000 \times 90.14 / 10.00 = 27.04_2 \approx 27.0 \text{ (g)}$

W = 27.0 (q)

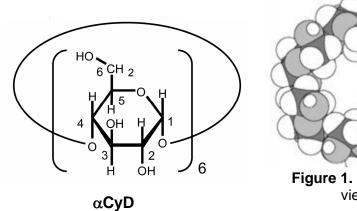
Either calculation procedures are acceptable. Underlined (or equivalent) calculation procedures are required. Total 7 pts, -1 pt for calculation mistakes.

Theoretical Problems 27/33

7% of the total

9a	9b	9с	9d	9e	9f	Task 9
4	2	8	4	8	8	34

 α -Cyclodextrin (α CyD), which is a cyclic oligosaccharide of six α (1 \rightarrow 4) linked α -D-glucopyranoside units, can be topologically represented as toroids (Figure 1). α -D-glucopyranoside units in α CyD are usually in the most stable chair conformation.



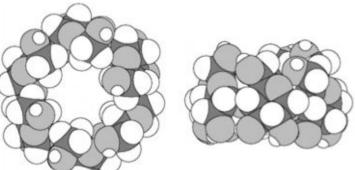


Figure 1. Space filling model of α CyD. Left: view through the hole. Right: side view.

a) <u>Give</u> the absolute configuration (*R* or *S*) at stereogenic carbons C-2 and C-5 of D-glucose. Also, <u>draw</u> a stereostructure of the open chain form of D-glucose.

Absolute configuration at C-2:	Chain form:
R 1 pt	O H
	н—-он
	но——н
Absolute configuration at C-5:	он он н он
R 1 pt	но Н ОН
·	ÖH ÖH Or OH
	2 pts (carbon skeleton: 1 pt; others: 1 pt)

Theoretical Problems 28/33

b) Choose the most stable conformation from the four incomplete α -D-glucopyranose formulas given in the answer box and enclose it in a box. Also, add four OH groups and four H atoms to complete the α -D-glucopyranose formula.

Answer:

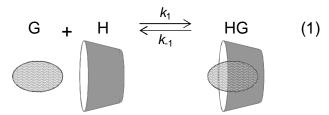
HOOH OH OH Pts (
$${}^4C_1: 0 \text{ pt; -OH: 1 pt}$$
)

Others 0 pt

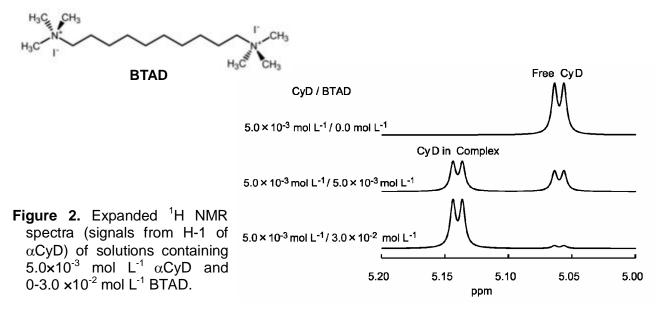
Theoretical Problems 29/33



 α CyD in water is able to host hydrophobic molecules. When the host/guest (H/G) stoichiometry is 1/1, the inclusion complexation can be given by the following equilibrium.



where k_1 and k_2 are the rate constant for the forward and backward reaction, respectively. The complexation of a guest to α CyD causes a chemical shift change in ¹H NMR spectra. Figure 2 shows a part of ¹H NMR spectra (signals from H-1 of αCyD) showing the presence chemical change varying amounts shift in the of 1,10bis(trimethylammonium)decane diiodide (BTAD). The doublet peak at 5.06 ppm is from H-1 of free α CyD, while the doublet at 5.14 ppm is from H-1 of α CyD complexed with BTAD. (Note that the spectra given in Figure 2 were measured in the complexation equilibrium state.)



c) In the spectrum of 5.0 x10⁻³ mol L⁻¹/5.0 x10⁻³ mol L⁻¹ α CyD/BTAD, the relative peak areas of the doublets at 5.06 and 5.14 ppm are 0.41 and 0.59, respectively. Calculate, to 2 significant figures, the concentration equilibrium constant, K for the inclusion complexation of α CyD/BTAD.

$$K = \frac{[\text{HG}]}{[\text{H}][\text{G}]} = \frac{[\alpha \text{CyD}]_0 \times a_{5.14}}{[\alpha \text{CyD}]_0 \times a_{5.06} \times \{[\text{BTAD}]_0 - [\alpha \text{CyD}]_0 \times a_{5.14}\}} = \frac{5.0 \times 10^{-3} \, \text{M} \times 0.59}{(5.0 \times 10^{-3} \, \text{M} \times 0.41)^2} = 0.70 \times 10^3$$

$$1 \text{ pt} \qquad 3 \text{ pts} \qquad 3 \text{ pts} \qquad 1 \text{ pt}$$

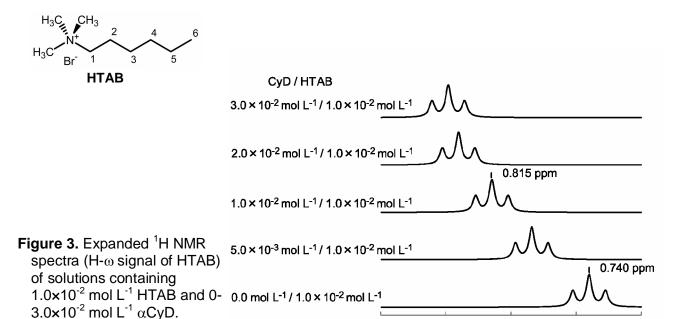
$$a_{5.06} : \text{ relative area of the peak at } 5.06 \text{ ppm} = \text{mole fraction of free } \alpha \text{CyD}$$

$$a_{5.14} : \text{ relative area of the peak at } 5.14 \text{ ppm} = \text{mole fraction of } \alpha \text{CyD complexed with BTAD}$$

$$K: 7.0 \times 10^2 \qquad 8 \text{ pts in total}$$

Theoretical Problems 30/33

Complexation of α CyD with hexyltrimethylammonium bromide (HTAB) appears in NMR spectra in a way different from the α CyD/BTAD complexation. Figure 3 shows a part of 1 H NMR spectra (H-6 signal of HTAB) in α CyD/HTAB solutions. The signal appears as one triplet (not two triplets), which shifts depending on the concentration of α CyD from the position of free HTAB to the position of α CyD/HTAB in proportion to the fraction of the complex in the solution. The H-6 signals from free HTAB and HTAB complexed with α CyD are triplets at 0.740 ppm and 0.860 ppm, respectively.



d) The signal of HTAB in α CyD/HTAB solutions appears as one triplet, which shifts depending on the concentration of α CyD. Choose the rational interpretation(s) just from these spectra.

0.90

0.85

0.80

ppm

0.75

0.70

hint: When a guest molecule move in and out of α CyD rapidly and repeatedly, only one signal of the guest is observed at the weighted average of the chemical shifts of the free guest and the shift of the guest included in α CyD.

- a. k_1 of $\alpha CvD/HTAB > k_1$ of $\alpha CvD/BTAD$
- b. k_1 of α CyD/HTAB < k_1 of α CyD/BTAD
- c. $K \text{ of } \alpha \text{CyD/HTAB} > K \text{ of } \alpha \text{CyD/BTAD}$
- d. K of α CvD/HTAB < K of α CvD/BTAD

a 4 pts (additional choice: -2 pts for each)

Theoretical Problems 31/33



e) The signals of HTAB in 1.0 x10⁻² mol L⁻¹/1.0 x10⁻² mol L⁻¹ α CyD/HTAB are positioned at 0.815 ppm. <u>Calculate</u>, to 2 significant figures, *K* for the complexation of α CyD/HTAB.

```
In 1.0 x10<sup>-2</sup> mol L<sup>-1</sup>/1.0 x10<sup>-2</sup> mol L<sup>-1</sup> \alphaCyD/HTAB,
                               0.815 - 0.740
            S<sub>10/10</sub> - S<sub>free</sub>
f_{10/10} = -
                                                       -- = 0.625
                                0.860 - 0.740
         S<sub>complex</sub> - S<sub>free</sub>
                                                                                                                    3 pts
  sfree, scomplex: chemical shift of HTAB in free, and complexed state
  s_{10/10}: chemical shift of HTAB in 10.0 mM/10.0 mM \alphaCyD/HTAB
  f_{10/10}: mole fraction of complexed HTAB in 10.0 mM/10.0 mM \alphaCyD/HTAB
     [HG]
K = ----
     [H][G]
                                        1.0 x10<sup>-2</sup> mol L<sup>-1</sup> x 0. 625
   [ HTAB]<sub>0</sub> × f_{10/10}
     \{ [\alpha \text{CyD}]_0 - f_{10/10} [\text{HTAB}]_0 \} [\text{HTAB}]_0 (1 - f_{10/10})  [1.0 x10<sup>-2</sup> mol L<sup>-1</sup> × (1 – 0. 625)]<sup>2</sup>
                               2 pts
                                                                                 2 pts
 = 4.4 \times 10^{2}
K: 4.4 \times 10^2
                              1 pt
                                                                                                8 pts in total
```

f) At 40.0 °C and 60.0 °C, K for the complexation of α CyD/HTAB are 3.12×10^2 and 2.09×10^2 respectively. <u>Calculate</u>, to 2 significant figures, the enthalpy change, ΔH^0 [kJ mol⁻¹], and the entropy change, ΔS^0 [J K⁻¹ mol⁻¹]. (Ignore the temperature dependence of ΔH^0 and ΔS^0 .)

```
From \Delta G^0 = -RT \ln K, \Delta G^0 (40.0 \,^{\circ}\text{C}) = -8.314 \times 313.2 \ln (3.12 \times 10^2) = -14.94 \times 10^3 \,^{\circ}\text{J mol}^{-1} \Delta G^0 (60.0 \,^{\circ}\text{C}) = -8.314 \times 333.2 \ln (2.09 \times 10^2) = -14.79 \times 10^3 \,^{\circ}\text{J mol}^{-1} 2 pts each

From \Delta G^0 = \Delta H^0 - T\Delta S^0 2 pts each

From \Delta G^0 = \Delta H^0 - 313.2 \times \Delta S^0 2 pts

\Delta S^0 = -7.5 \,^{\circ}\text{J K}^{-1} \,^{\circ}\text{mol}^{-1}, \Delta H^0 = -17 \,^{\circ}\text{kJ mol}^{-1}

\Delta S^0 : -7.5 \,^{\circ}\text{J K}^{-1} \,^{\circ}\text{mol}^{-1} 1pt 8 pts in total
```

Theoretical Problems 32/33